# Rail Er

# **Outlook for Rail Crude Oil Transport**

Rail Energy Transportation Advisory Committee

Surface Transportation Board March 14, 2013



Lee Johnson
Rail Logistics Advisor



Beth Whited

VP & General Manager - Chemicals

#### **Disclaimer**

This presentation contains projections and other forward-looking statements within the meaning of Section 27A of the Securities Act of 1933 and Section 21E of the Securities Exchange Act of 1934. These projections and statements reflect the companies' current views with respect to future events. No assurance can be given, however, that these events will occur or that these projections will be achieved, and actual results could differ materially from those projected. Any information and projections contained herein are not intended to be relied upon as advice, financial or otherwise.

This presentation contains general information about the topic being presented and has been prepared based on information available to the companies, including information derived from public sources that have not been independently verified. No representation or warranty, express or implied, is provided in relation to the fairness, accuracy, correctness, completeness or reliability of the information, opinions, projections or conclusions expressed herein.

### **Agenda**

- Crude Oil in the News
- US Production Growth
- Crude-by-Rail Growth
- Market Dynamics
- **■** Conclusion

### **Crude Oil in the News**

- US Crude Oil Production Tops 7 Million Barrels Per Day; Highest since December 1992 (EIA)
- US Production Surge "Rebalancing" World's Oil Supply (IHS)
- Transportation Booms Alongside Shale Industry (Calkins Media)
- Canadian Crude Oil Finds a New Pathway Through Minnesota (Star Tribune)
- More Oil Traveling to Refineries on Trains (AP)
- Tank Car Production Bolsters Railcar Orders (Railway Age)
- Crude Oil Gains Flow Into State (Times Record)
- Oil and Gas Energy Sectors Responsible for 427,761 Jobs in Texas (Texas Railroad Commission)

### **Rail Investment in Crude**

### What the Analysts are Saying

"Rail provides better optionality...We expect rail to be part of the long-term infrastructure solution." [Morgan Stanley]

"Crude on rail` remains a promising opportunity for the North American Railroads." [Wells Fargo]

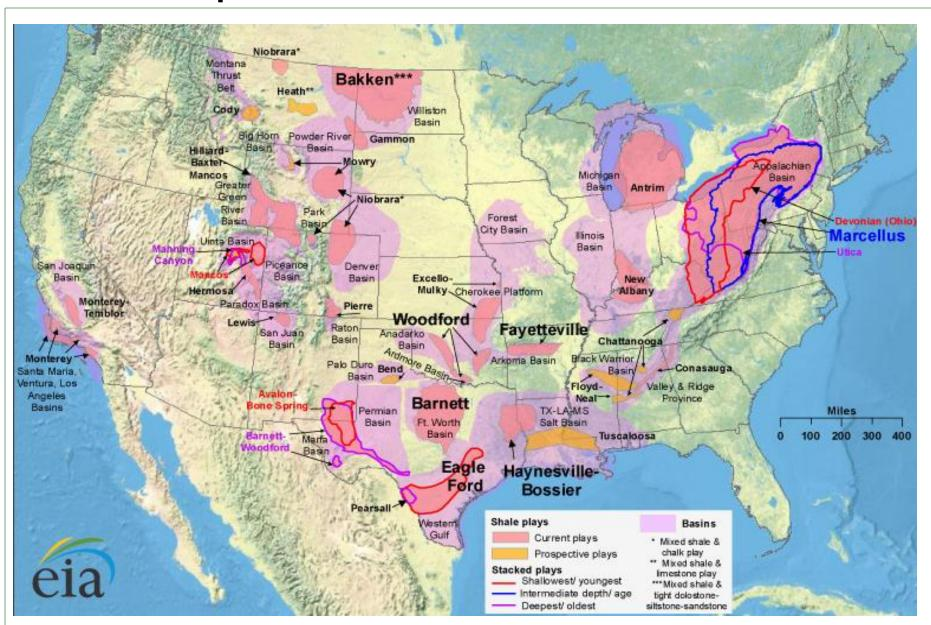
"With limited pipeline infrastructure to reach the coasts from the interior shale regions, the railroads will likely be the long-term solution." [Barclays]

"The enormous flexibility that the rails have to respond to rapidly changing... market conditions is a tremendous asset that should ensure the industry's long-term sustainability in the shale revolution." [Credit Suisse]

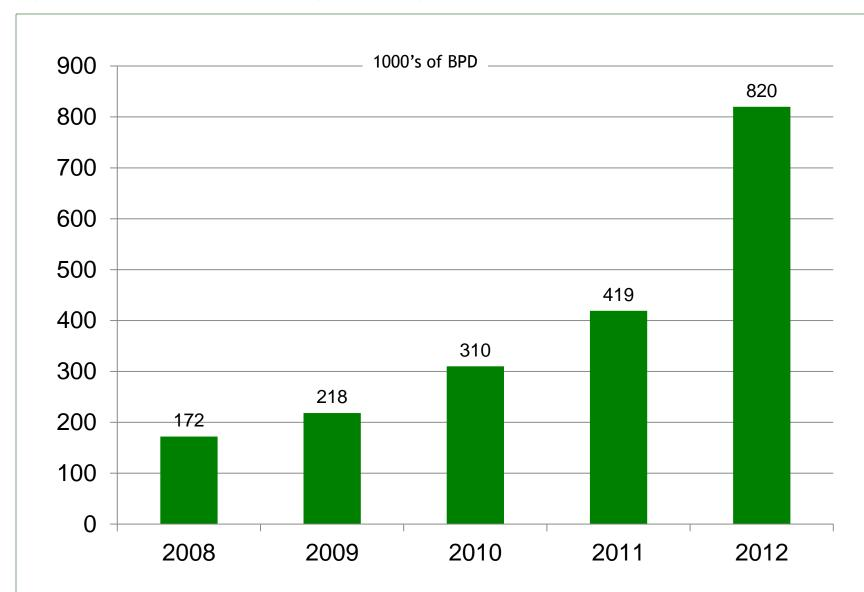
### **U.S. Crude Oil Production Growth**

- In 2008, U.S. was producing 5M barrels per day (bpd)
- Domestic unconventional oil production contributed significantly to achieving 6M bpd in Q1 2012
- By Q4 2012 U.S. production reached to 7M bpd; a 20 year high
- Production in the shale areas have increased total domestic oil production by 40% since 2008
- Bakken and Eagle Ford production growth accounts for 1.2M bpd of growth; 60% of the total
- The International Energy Agency estimates that the U.S. will surpass Saudi Arabia in oil production by 2020

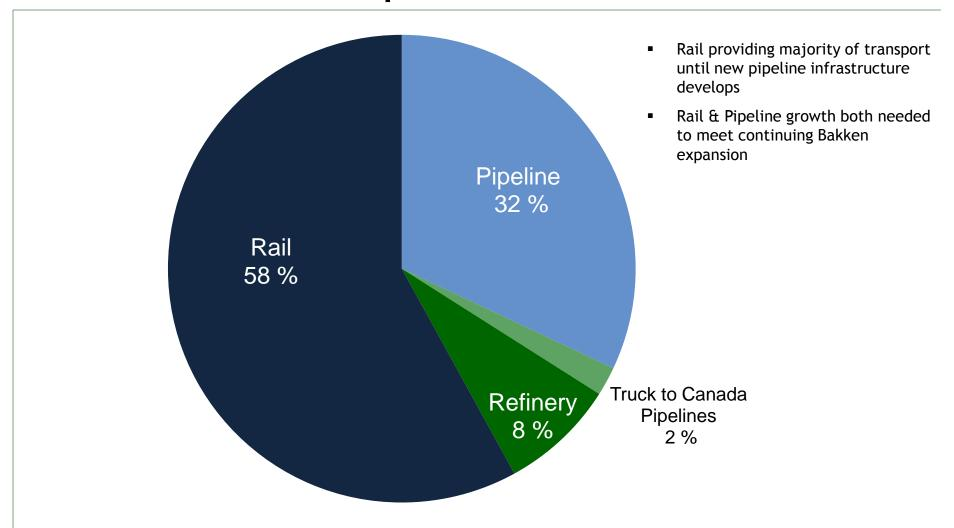
### **U.S. Shale Map**



### **Growth of Bakken Crude Oil Production**



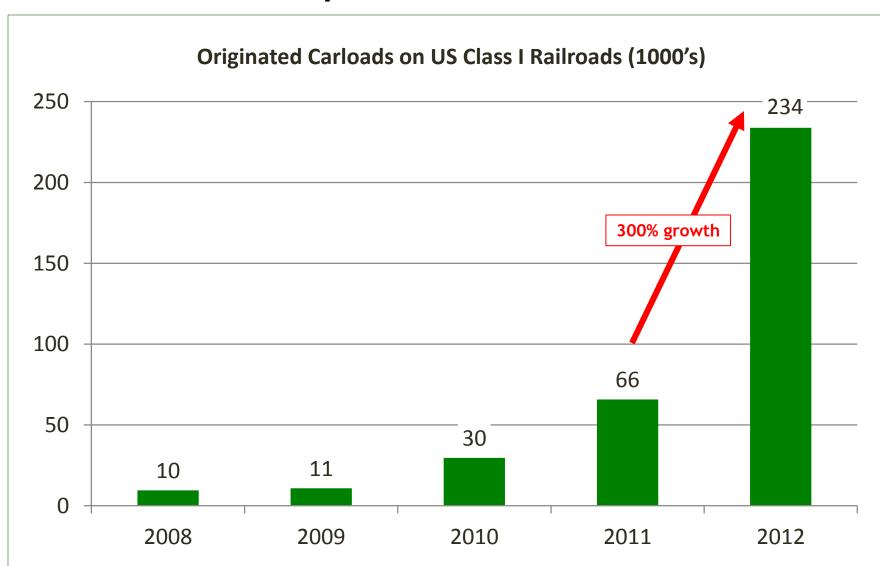
# **Bakken Crude Oil Transportation - 2012**



# Why is Shipping Crude Oil by Rail Growing?

- Rapid unconventional production volume growth has outpaced traditional oil field export capacity
- Initially rail mode was considered a short-term solution until sufficient traditional capacity was developed
- The marketplace has enjoyed benefits in rail:
  - Capacity may be increased with a typically shorter lead time
  - More flexible off-take
    - Ability to more effectively adapt to production fluctuations
    - Versatility in shipping to multiple markets
  - Maximizes Crude Oil Value
    - Access to higher demand markets
    - Potential availability of more alternatives within each market
    - Maintains quality of specification

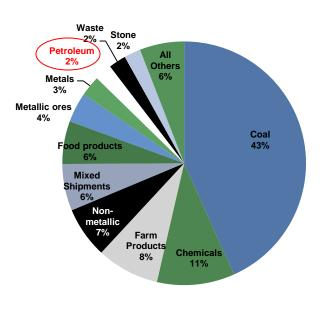
# **Crude Oil Rail Transport**



### **Room for Additional Growth**

#### Type of Freight Carried for Year 2011 (preliminary)

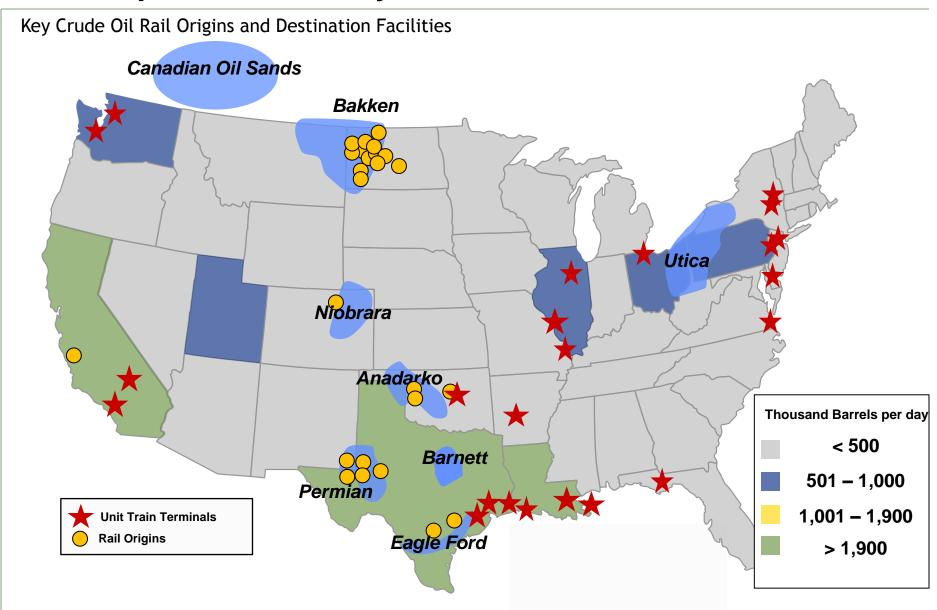
	Tons Originated		Gross Revenue**	
Commodity Group	(000)	% of Total	(million)	% of Total
Coal Chemicals & allied prod. Farm products Non-metallic minerals Misc. mixed shipments*	815,986	43.3 %	\$16,138	24.7 %
	193,661	10.3	8,984	13.8
	156,507	8.3	5,556	8.5
	127,790	6.8	2,340	3.6
	116,556	6.2	8,245	12.6
Food & kindred products	107,334	5.7	5,133	7.9
Metallic ores	76,035	4.0	699	1.1
Metals & products	50,343	2.7	2,517	3.9
Petroleum & coke Waste & scrap materials	43,792	2.3	2,025	3.1
	42,778	2.3	1,294	2.0
Stone, clay & glass prod. Pulp, paper & allied prod. Lumber & wood products Motor vehicles & equip. All other commodities	41,801	2.2	1,599	2.4
	31,628	1.7	2,090	3.2
	25,452	1.3	1,370	2.1
	23,403	1.2	4,046	6.2
	32,372	1.7	3,221	4.9
Total	1,885,437	100.0 %	\$65,258	100.0 %



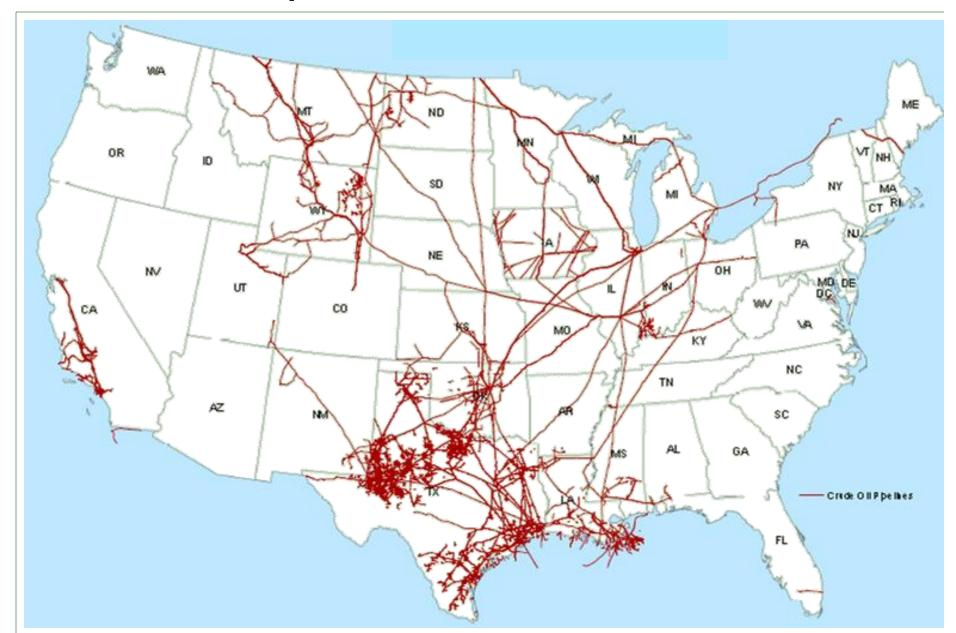
<sup>\*</sup> Miscellaneous mixed shipments (STCC 46) is almost all intermodal traffic. Some intermodal traffic is also included in commodity-specific categories. STCC 46 accounts for about two thirds of intermodal tonnage.

<sup>\*\*</sup> Gross Revenue is not adjusted for absorption (incentive rebates etc.) or correction.

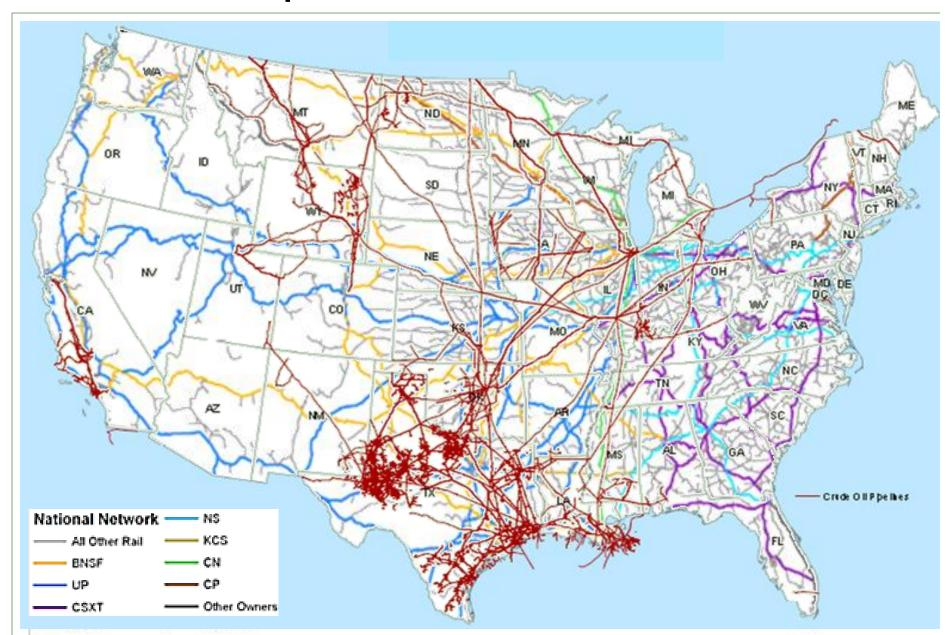
# **Consumptive Demand by State**



# **U.S. Crude Oil Pipelines**



# U.S. Crude Oil Pipelines & Class I Railroads



#### Rail Investment in Crude

# What the Railroads are Doing

**BNSF:** \$200+ million in infrastructure to support crude growth

CN/Tundra: MOU for Cromer, MB crude oil loading terminal

**CP:** Opened rail hub in North Dakota in 2012; \$90+ million to upgrade Manitoba to Saskatchewan line

CSX: \$26 million for River Line track expansion

**UP:** \$225+ million in Southern Region capacity/commercial facilities infrastructure during 2012 with continued spending in 2013 to support overall volume growth

### **North American Production & Distribution**

#### ■ U.S.

- Production growth continues in Bakken, Permian, and Eagle Ford formations; others to follow
- Growth projected from 6.7M bpd in 2012 to 11.6M bpd in 2022

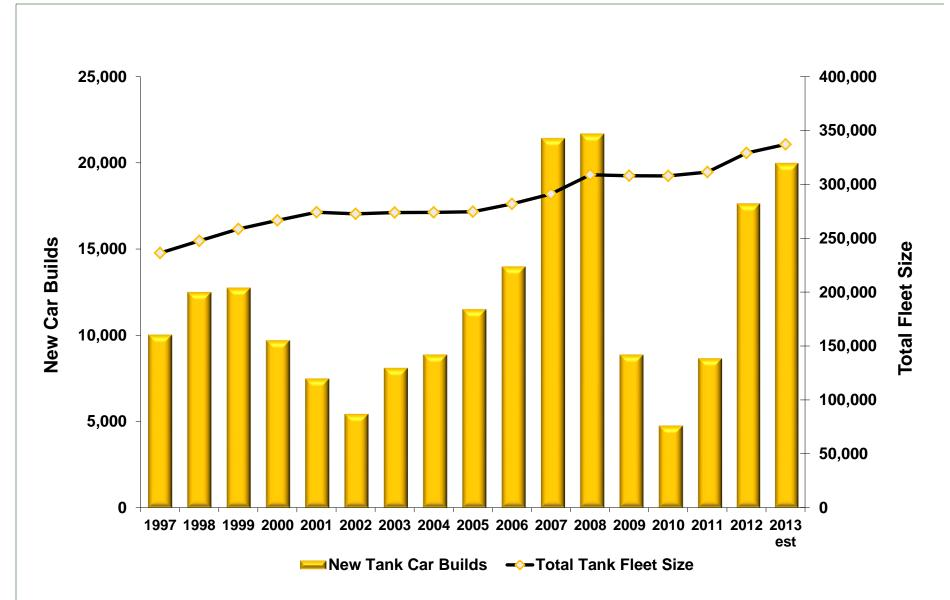
#### ■ Canada

- Expected to provide more than 80% of U.S. crude imports by 2022
- Growth projected from 3.5M bpd in 2011 to 5.6M bpd in 2025
- Rail is important key to accommodate this new growth
  - If half of this incremental 7M bpd moves by rail, there will be a need for a fleet of at least 70,000 railcars to move it
  - Pipeline infrastructure is not in place yet; future pipeline development is an open question

# **Tank Car Production Backlogs**

- Tank cars are at a historically and disproportionately high percent of the overall railcar market
- 80% of current railcar backlog is tank cars (48.2K out of 60.2K)
- Crude-capable fleet up 22.3K since 1/1/08
  - If non-crude tank car demand is down roughly 10%, this suggests the crude fleet is at roughly 30K cars.
  - This would imply a current crude-by-rail <u>capability</u> in North America of roughly <u>1 to 1.5M bpd</u> depending upon turn times, car types, and crude types

### **North American Tank Car Fleet**



# **Crude-by-Rail Growth Risks**

- Railroad capacity/service Carriers performing well to date
- Development of loading and off-take terminals
- Adequate tank car fleet limited manufacturing capacity
- Ongoing tank car regulatory activity
  - FRA and industry have collaborated on design improvement Task Forces for Packing Groups I & II
  - The consensus result is Petition P-1577 before PHMSA for approval
  - With AAR CPC-1232 the industry has self-adopted the P-1577 standard for new crude oil tank cars
  - Prompt approval needed to address uncertainty from lack of approval
  - Consideration of new design requirements tied to older cars
  - API/RFA/ACC/CI Petition P-1612 supported by RSI suggests prompt approval of P-1577 specification separate from the "pre-Petition" cars

### Conclusion

- North America has the potential to be energy independent by developing crude oil and shale gas
- America is undergoing a large shift in how/where we extract our energy resources
- Development is outpacing infrastructure
  - Crude purchasers can get crude from oil fields to chosen destination by rail
- Increased reliance on rail by the oil industry and increased demand for tank cars
- Oil industry can continue to increase rail shipments beyond historical levels