

RETAC – May 15, 2019

Mark Huston
Louis Dreyfus Company LLC





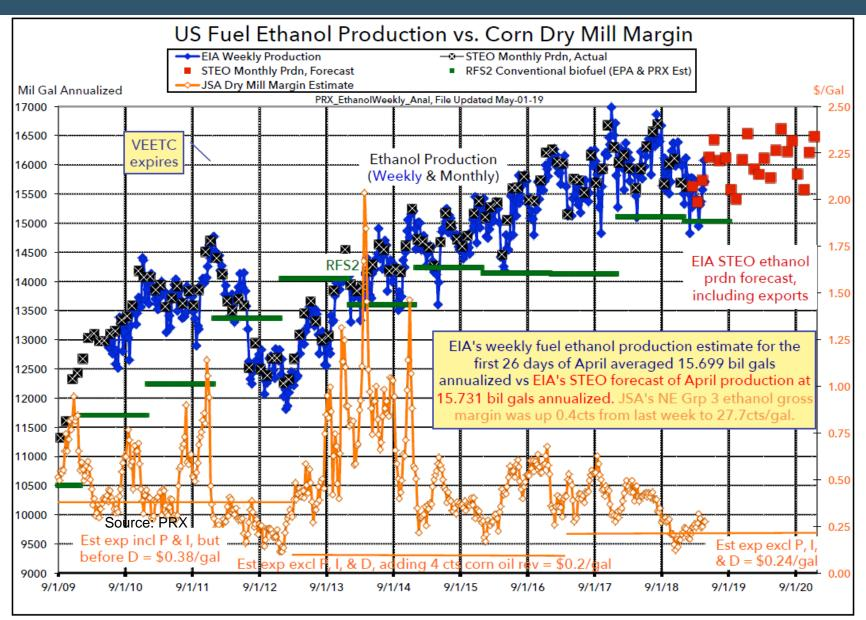


US Corn Situation

	2016	2017	2018
Planted (Mln Acres)	94.0	90.2	89.1
Harvested	86.7	82.7	81.7
Bushels / Acre	174.7	176.7	176.5
Carry-In(MIn Bu)	1,737	2,293	2,140
Production	15,148	14,609	14,420
Imports	57	36	40
Total Supply	16,942	16,938	16,600
Feed / Residual	5,472	5,304	5,300
Food/Industrial	6,884	7,056	6,965
Exports	2,293	2,438	2,300
Total Use	14,649	14,798	14,565
Carry-out	2,293	2,140	2,035

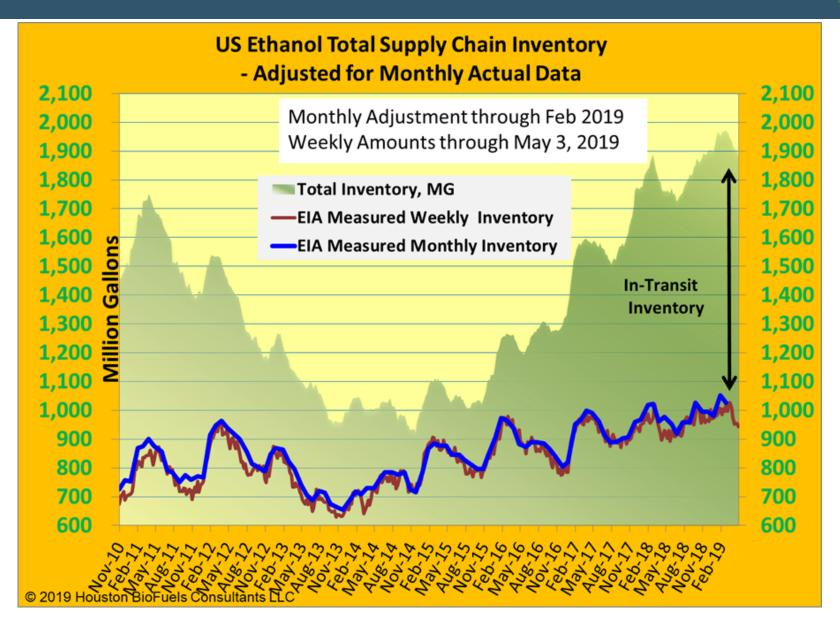
US Ethanol Production vs Dry Mill Margin





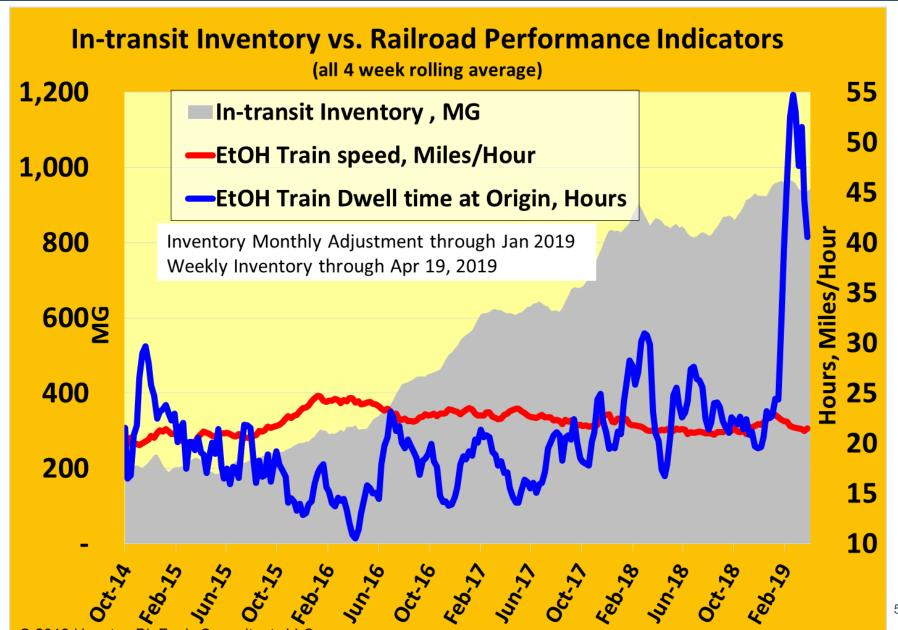
US Ethanol Total Supply Chain Inventory





Inventory vs Rail Performance



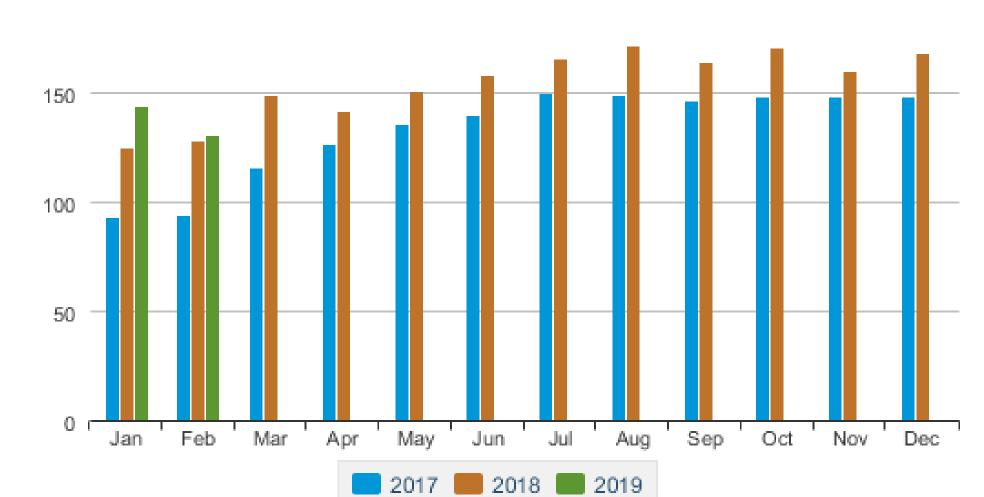




U.S. monthly biodiesel production 2017 - 2019

million gallons

200



Biodiesel Operating Margin History



